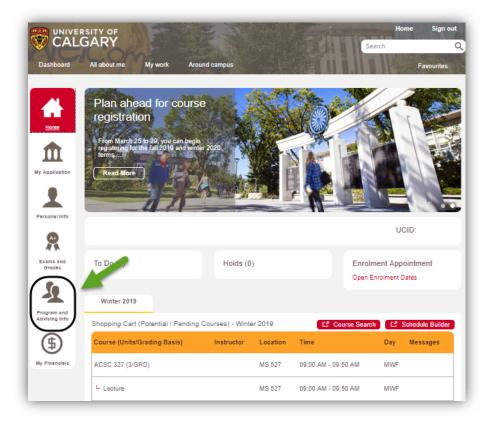


Students can apply to graduate through the Student Centre. The following are instructions on how to apply to graduate.

1. Log into MyUofC



2. After logging into MyUofC portal select the Program and Advising Info page

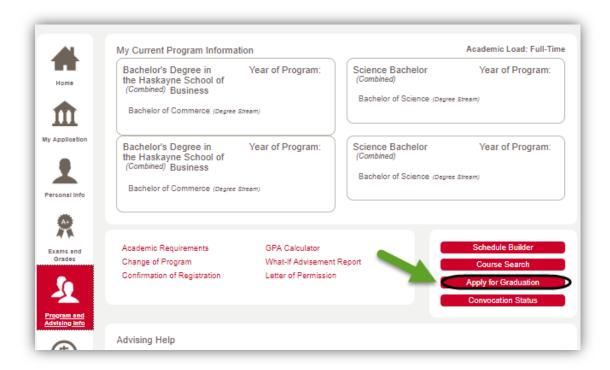


3. Select Apply to Graduate

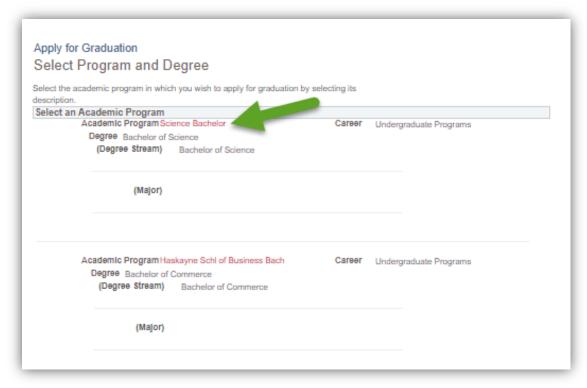
Convocation

Apply to Graduate



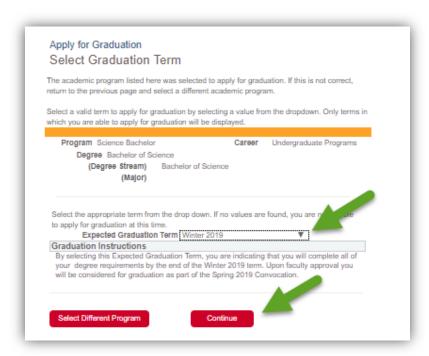


4. Select the academic program for which you are applying to graduate



5. Select Expected Graduation Term and then Continue





6. Read this page carefully, verify your information and read the information provided. Once you have read the page and verified your information on the page click the **box** and **Submit Application**



 Once you have submitted your application you will see a confirmation screen with next steps. Be sure to check your convocation status and submit attendance notification to arrange gown rental or to have your degree mailed to you in Convocation Status

Convocation

Apply to Graduate



Apply for Graduation

Submit Confirmation and Next Steps

You have successfully applied for graduation.

NEXT 8TEP8: In 24 hours, you can submit your Attendance Notification via the Convocation Status page in your MyUofC Student Portal (found in the "other scademid" drop down menu). This is to indicate if you will attend the convocation ceremony OR you want your degree mailed.

Please monitor your Ucaigary email account for further convocation updates.

If you have any questions about your graduation application please contact Convocation at convinfo@ucalgary.ca

End of Procedure.

Related Guides: Convocation - Convocation Status and Attendance Notification